yamada

Yamada America, Inc.

1200 Nuclear Drive West Chicago, Illinois 60185

800 990-7867 Toll-Free 630 231-4083 Phone 630 231-7405 Fax

E-mail: sales@yamadainkpump.com Web: www.yamadainkpump.com

YOUR LOCAL REPRESENTATIVE:

DESIGNED FOR PRINTING INKS Printing Ink Supply Pumps The Heartbeat of Consistent Color www.yamadainkpump.com

INNOVATIVE AND RELIABLE DESIGN



The Yamada Corporation has been a leading producer of industrial equipment since 1905 and of fluid handling products for over 60 years. As a pioneer of pumping technology, Yamada is known in many industries worldwide for its innovative products, superior quality, and unmatched reliability. Other companies may claim to be innovators, but an impressive history of delivering new products and solving customer problems confirms Yamada's position as an industry leader.

Yamada's reputation for manufacturing top quality products, allied with perennial efforts in research and development has created a strong foundation for market leadership. As an ISO 9001 certified corporation, stringent quality procedures are followed throughout the manufacturing process, including liquid testing of every pump prior to shipping.

The Yamada Corporation is headquartered in Tokyo, with primary manufacturing based in Sagamihara City, Japan. Assembly facilities are located in The Netherlands and West Chicago, Illinois. Yamada America, Inc. is a wholly owned subsidiary of Yamada Corporation established in 1986 to provide service and support for the North, Central, and South American markets, through a highly trained network of distributors and representatives.

Yamada's line of InkPRO® Ink Pumps are the first pumps specifically engineered for printing ink applications and addresses issues which have historically plagued ink pumping systems; leaking gland seals, difficult and messy drum changes, air motor icing, and noisy operation among others. With the field tested and proven design, Yamada InkPRO® Ink Pumps provide highly accurate flow rates under continuous (24/7) operation. The innovative pump architecture keeps the ink replenishment process simple, quick, and clean — eliminating unnecessary and costly press restarts due to ink-starved fountains.

InkPRO[®] Ink Pumps — *The Heartbeat of Consistent Color.*



Yamada's "in-the-field" approach

has yielded an accurate, well-engineered ink pump in an easy-to-use, low-maintenance design.

The InkPRO® Ink Pump—

Pump Technology Specifically Designed For Printing Inks-Yamada Corporation, a pioneer in pumping products for 100 years, developed the InkPRO® exclusively for the transfer of high viscosity printing inks. Other manufacturer's products are designed for grease or spray applications and sell modified versions for pump-

Outside Accessible Air Valve - Yamada has developed the latest in air valve technology to insure that your pump runs longer and requires less maintenance than leading competitive brands. If air valve inspection is necessary, there is no need to remove the pump from service - remove two bolts, access your air valve and minimize your down time.

Unique Inductor Plate - The transformable sealing system (U.S. patent no. 6,422,430) is designed to allow for very easy and clean drum changes.


Oil Container - The visible plastic oil container protects against ink leakage (see through container), maintains a lubricated plunger, and extends gasket life. Lubrication maintenance is minimal. Low-Level Sensor - Easily adjustable pneumatic low-level sensor

Anti-Freezing Design – The high efficiency air valve is designed to reduce air consumption and cycling speed is optimized to elimi-

Metering – Precision, high quality construction insures accurate

Less Noise - Quiet operation (less than 70dB within 3 feet) vs. competitive models.

InkPRO® Drum-Type **Inductor Plate**







InkPRO® 250

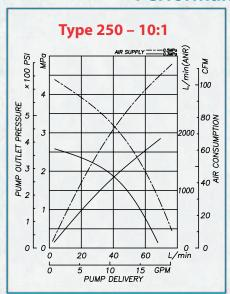
Drum-Type

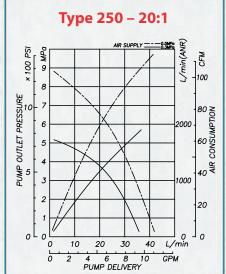
InkPRO® 250 – Drum Type

Specifications

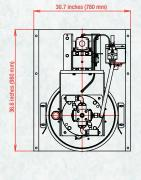
Air Motor Size	10 inches	10 inches
Ratio	10:1	20:1
Operating Air Pressure Range	0.2–0.7 MPa / 30–100 psi 2–7 bar	0.2—0.7 MPa / 30—100 psi 2—7 bar
Discharge Volume / Cycle	0.373 gal. (1.411 ltr)	0.195 gal. (0.740 lit.)
Max. Discharge Volume	18.6 GPM (70.6 LPM)	9.8 GPM (37.0 LPM)
Max. Discharge Pressure	4.7 MPa / 682 psi / 47 bar	9 MPa / 1305 psi / 90 bar
Air Consumption / Cycle	1.44 SCFM @ 43.5 psi 2.40 SCFM @ 72.5 psi	1.44 SCFM @ 43.5 psi 2.40 SCFM @ 72.5 psi
Air Supply Dimensions	3/4 inch	3/4 inch
Delivery Port Dimensions	1-1/2 inch	1-1/2 inch

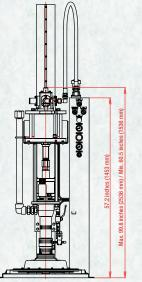
Performance Curves

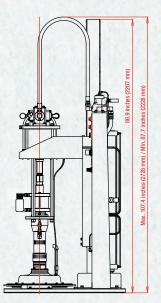




Dimensions









InkPRO® 200

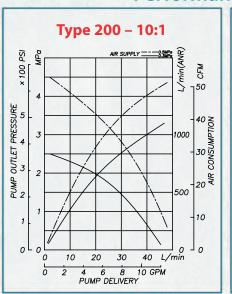
Drum-Type

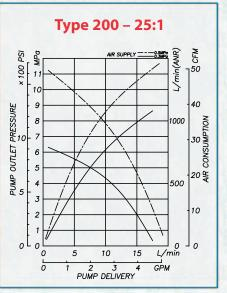
InkPRO® 200-Drum Type

Specifications

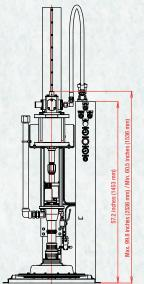
Air Motor Size	8 inches	8 inches
Ratio	10:1	25:1
Operating Air Pressure Range	0.2–0.7 MPa / 30–100 psi 2–7 bar	0.2–0.7 MPa / 30–100 psi 2–7 bar
Discharge Volume / Cycle	0.248 gal. (0.940 ltr.)	0.094 gal. (0.355 ltr.)
Max. Discharge Volume	12.4 GPM (47.0 LPM)	4.7 GPM (17.8 LPM)
Max. Discharge Pressure	4.7 MPa / 682 psi / 47 bar	11.7 MPa / 1697 psi / 117 bar
Air Consumption / Cycle	0.91 SCFM @ 43.5 psi 1.52 SCFM @ 72.5 psi	0.91 SCFM @ 43.5 psi 1.52 SCFM @ 72.5 psi
Air Supply Dimensions	3/4 inch	3/4 inch
Delivery Port Dimensions	1-1/2 inch	1-1/4 inch

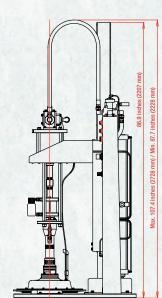
Performance Curves





Dimensions





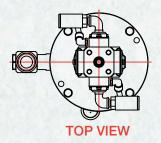


InkPRO® 200 and 250

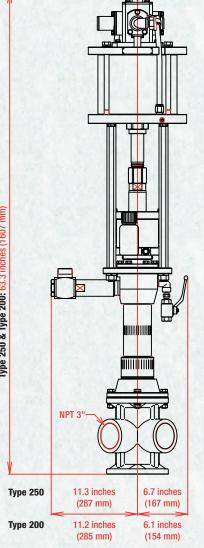
Bulk/Tote Type Ink Pumps

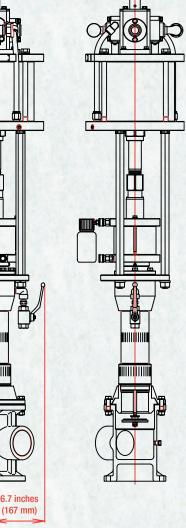
Specifications

See *Drum-Type Pump Specifications* and *Performance Curves* on preceding pages.



Bulk/Tote Base Retrofits to Existing Installations





PUMP TECHNOLOGY SPECIFICALLY DESIGNED FOR PRINTING INKS

InkPRO® Ink Pump Accessories & Utility Pumps



Spindle Oil Evacuation Gun Part #1225 Used for evacuation of oil from the 200 or 250 Series oil container.



Drum Pump for Solvents and Washing Liquids

Stainless steel or aluminum construction includes 2" bung adapter and 33" suction tube. Available in 3/8" and 3/4" port sizes with flow rates up to 28 GPM.



Low viscosity inks; solvents and washing fluids Wetted materials: 316 Stainless Steel, Aluminum, Polypropylene/Santoprene®, and Teflon®. Addt'l sizes & materials available – see form #GB0604 Port Sizes: 1/2", 3/4", and 1" fluid ports Air Supply Pressure: 20 – 100 PSI (1.4 – 7kfg/cm) Flow Rates from 15 – 49 GPM Maximum Size Solid from 1/32" – 3/16" Visit www.yamadapump.com for further details, or phone 800 990-7867.

